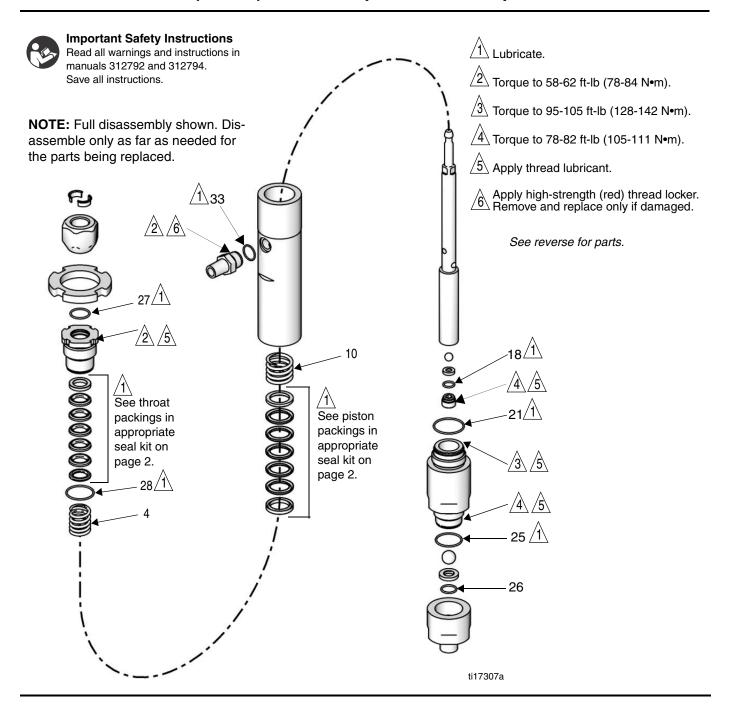
Merkur[®] Seal Repair Kits

For Model LW150A (150 cc) Merkur Displacement Pump







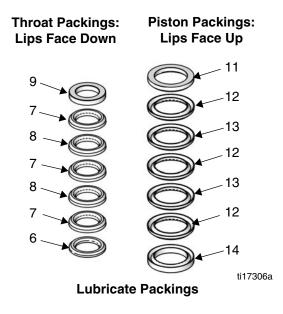
ENG

406774D

Ref. Description		Qty.
4	SPRING, throat	1
6	GLAND, male, throat	1
7	PACKING, throat, UHMWPE	3
8	PACKING, throat, PTFE	2
9	GLAND, female, throat	1
10	SPRING, piston	1
11	GLAND, male, piston	1
12	PACKING, piston, UHMWPE	3
13	PACKING, piston, PTFE	2
14	GLAND, female, piston	1
18	O-RING, piston, 0.9 in (23 mm) OD	1
19	PACKING, throat, reinforced PTFE	5
20	PACKING, piston, reinforced PTFE	5
21	O-RING, lower cylinder, 2.7 in. (69 mm) OD	1
25	O-RING, lower cylinder, 2.3 in. (58 mm) OD	1
26	O-RING, inlet check, 1.0 in. (25 mm) OD	1
27	O-RING, wet cup, 1.9 in. (48 mm) OD	1
28	O-RING, wet cup, 2.3 in. (58 mm) OD	1
33	O-RING, outlet fitting, 1.0 in. (25 mm) OD	1

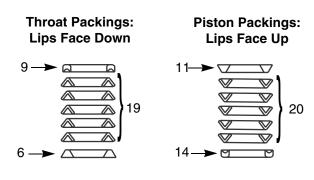
TIP: Some o-rings are close in size. Stack on bench to differentiate. O-rings 26 and 33 are the same.

Standard Seal Repair Kit 24A256



Optional Reinforced PTFE Seal Kit 24J857

Use with materials that cause chemical compatibility concerns with UHMWPE, such as acid catalyst materials.



Lubricate Packings

All written and visual data contained in this document reflects the latest product information available at the time of publication. Graco reserves the right to make changes at any time without notice.

Original instructions. This manual contains English. MM 406774

Graco Headquarters: Minneapolis International Offices: Belgium, China, Japan, Korea

GRACO INC. P.O. BOX 1441 MINNEAPOLIS, MN 55440-1441 Copyright 2008, Graco Inc. is registered to ISO 9001 www.graco.com

Revised 06/2011